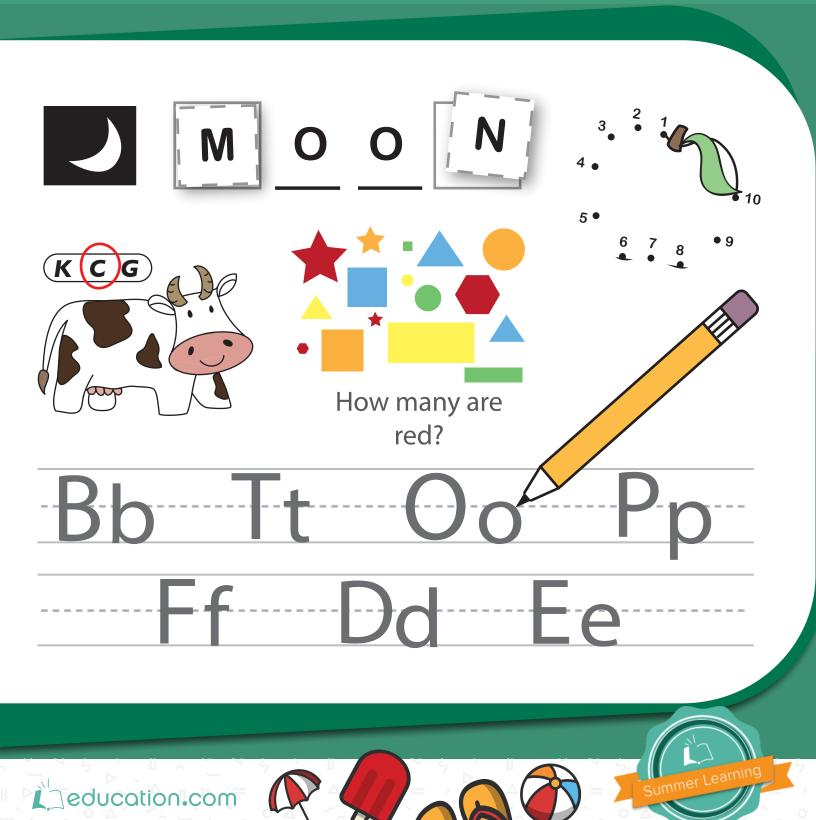
# Get Ready for Kindergarten



# **Table of Contents**

#### **Get Ready for Kindergarten**

Letter Match-Up \* Line 'Em Up! \* Storytime With Rhymes Holiday Syllables \* Color By Sight \* Picture Us \* Ball Starts With B \* Missing Letters \* Know Your Short Vowels! \* Long Vowel Hunt \* Chewing with "Ch" \* "Top" to "Him" Word Ladder \* How Many Are ... \* Connect the Dots: School Classroom \* Counting Fruits and Veggies \* Shape Line Patterns \* Pattern Pumpkins \* Juice Box Addition \* Addition with Pictures: Pizza Toppings \* Math Subtraction Stories: Little Pig Houses \* Slippery Subtraction \* Which is... \* Color By Shape: Zoo Animals 3D Shapes to Life \*

**Picnic Reading** Sight Word Cut Up Sight Word Search \* Nursery Rhyme Match \* Name That Pumpkin \* Complete the Poem: Sun \* "In" Word Family Blends \* Is it Fact or Fiction? \* Become An Illustrator One, Two, Three \* Where Is... \* Not In This Story! \* Flying High Tracing Button, Button, Button Hidden Alphabet \* **Building Bridges** Name Finding Fun Write the Sight Word: Meet Write and Draw Sight Words Book Boys and Girls Are ... Writing About Cars How A Tree Grows \* Building A Snowman \* Writing About Bears

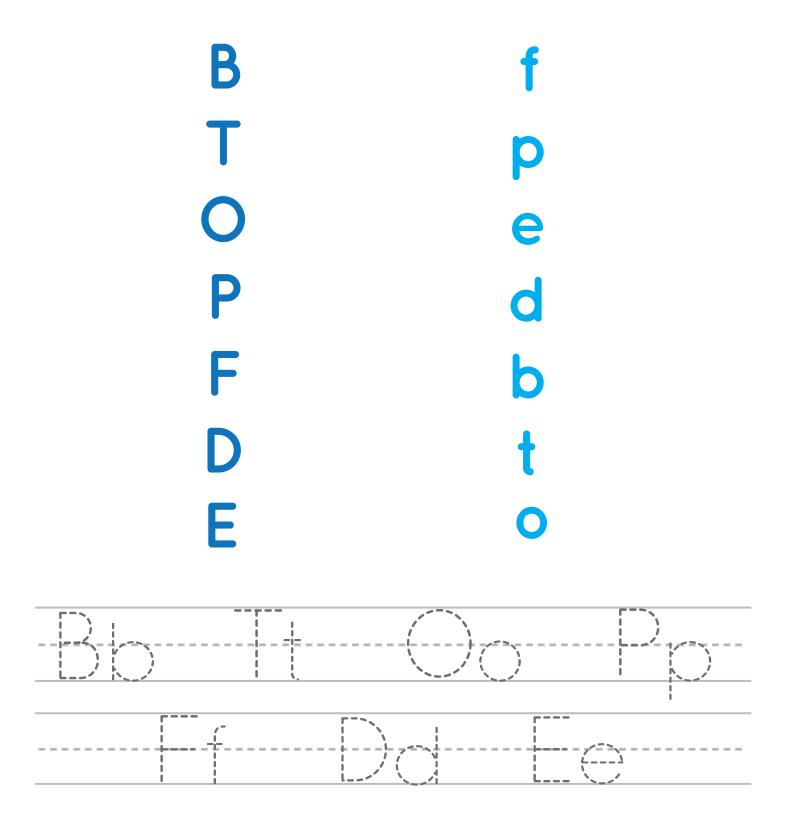
#### Certificate of Completion

Answer Sheets

\* Has an Answer Sheet

# Letter Match-Up Worksheet

Can you identify your letters? Match each uppercase letter with its lowercase form. After you have found each pair, try writing them side by side.

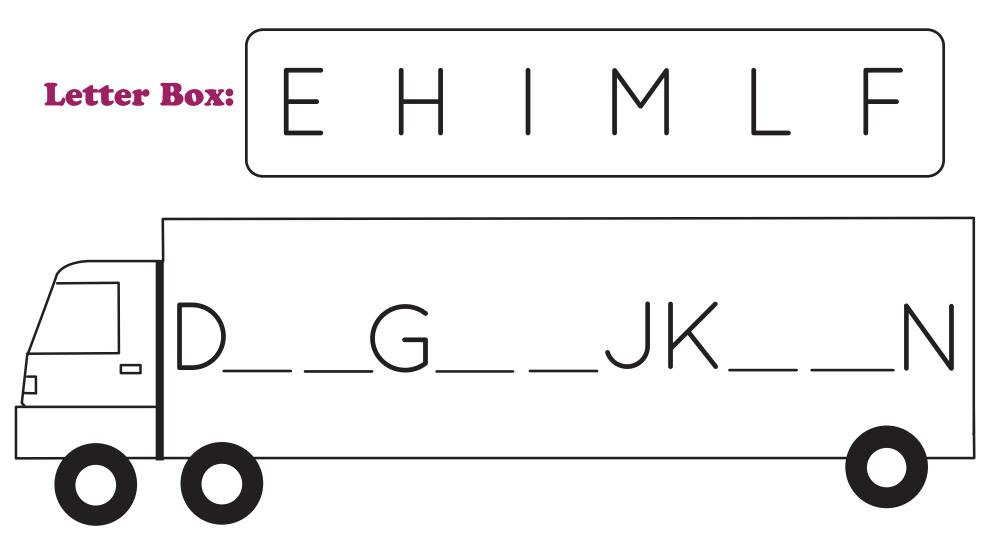




Date: \_

# Line 'Em Up!


These letters don't remember where they go. Help them figure it out by writing the missing letters in each blank.





## **Storytime with Rhymes**

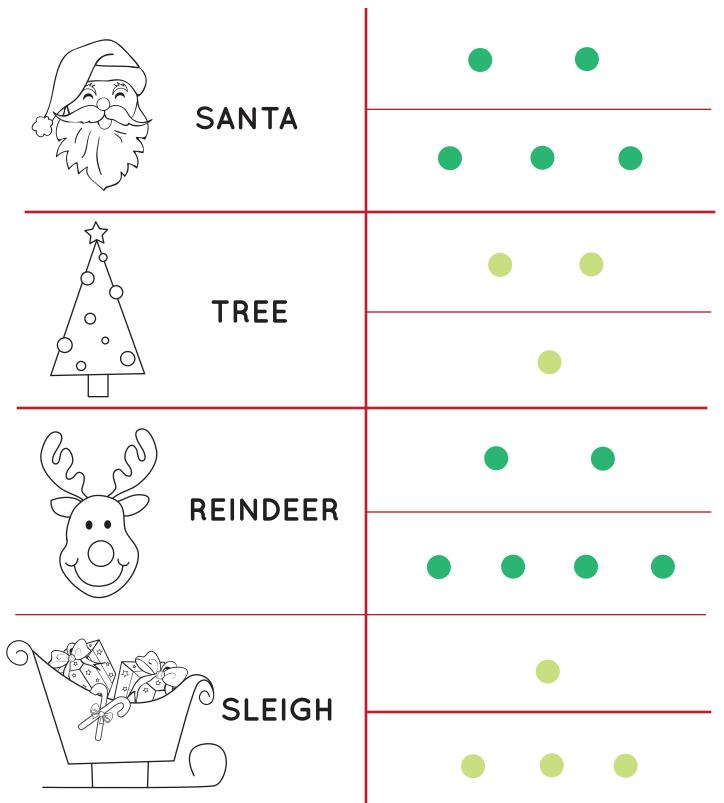
First, try to read each sentence using the picture clues. Then, complete the drawing so that it matches the silly rhyming sentence.






# **Holiday Syllables**

Count the number of syllables in each word. Then, choose the number of dots that matches it.




Leducation.com



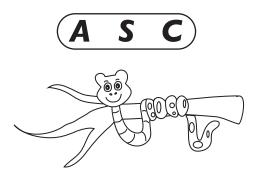


Draw a line matching each pronoun with the matching part of the picture.



# **Ball Starts with B**

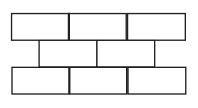
Say the name for each picture paying close attention to the beginning sound. Circle the letter that matches that sound.































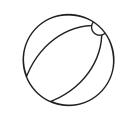
















# **Missing Letters**

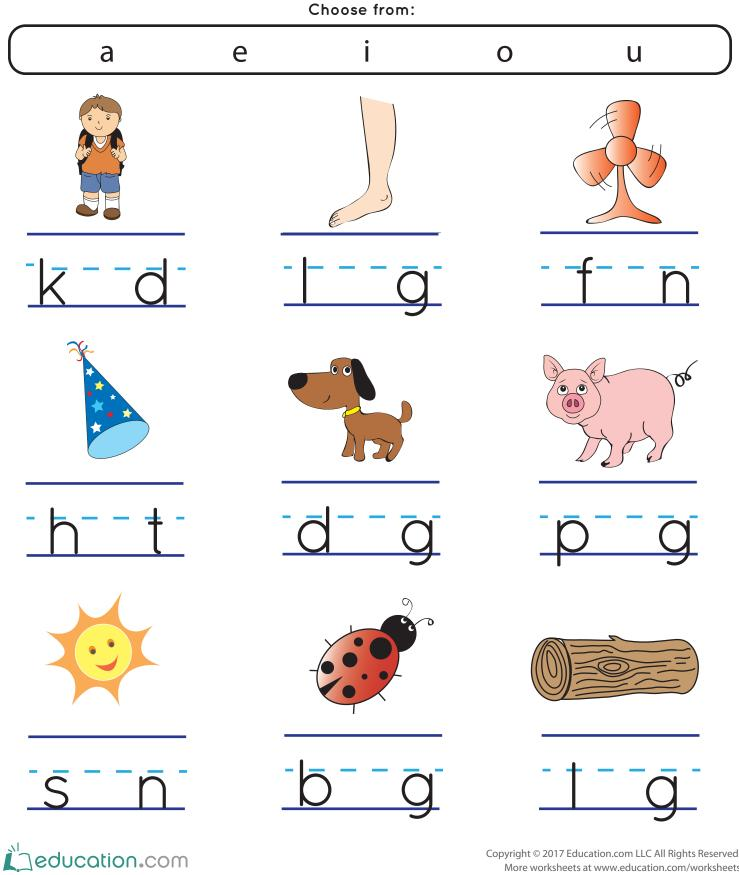
What word does the picture show? Cut and paste the letters below to help spell it out.



#### **Know Your Short Vowels!**

Say the word represented by each picture. Then, identify the vowel sound and write it in the blank.

\_\_\_\_\_





Long vowels say their names. Can you find and circle all of the long vowel words?


Cat	Cake	Leg	Rat
Snake	Egg	Seal	Mug
Bike	Rice	Тое	Mouse
Mule	Boat	Sick	Shirt
Sun	Bug	Log	Cheese
			•••

Leducation.com

Date:

# **Chewing with "Ch"**


Cross out all of the words that don't begin with "ch." Then, draw or write any additional "ch" words you can think of inside the mouth!





# **Top to Him Word Ladder**

Fill in the missing letter in each word to help top become him.





# How Many Are...

Observe and count the shapes below to answer the following questions.



Leducation.com

Name:\_\_\_

```
Date:_____
```

### **Connect the Dots: School Classroom**


What is missing from the teacher's desk? Connect the dots to find out. Make sure to color in the picture when you're done!





Counting Fruits and Veggies 🕡

First, color and count the fruits and veggies. Then, match them to the correct number.



Leducation.com

### **Shape Line Patterns**

Finish each pattern below by drawing the shape that comes next. After you finish all the patterns, create a pattern of your own!

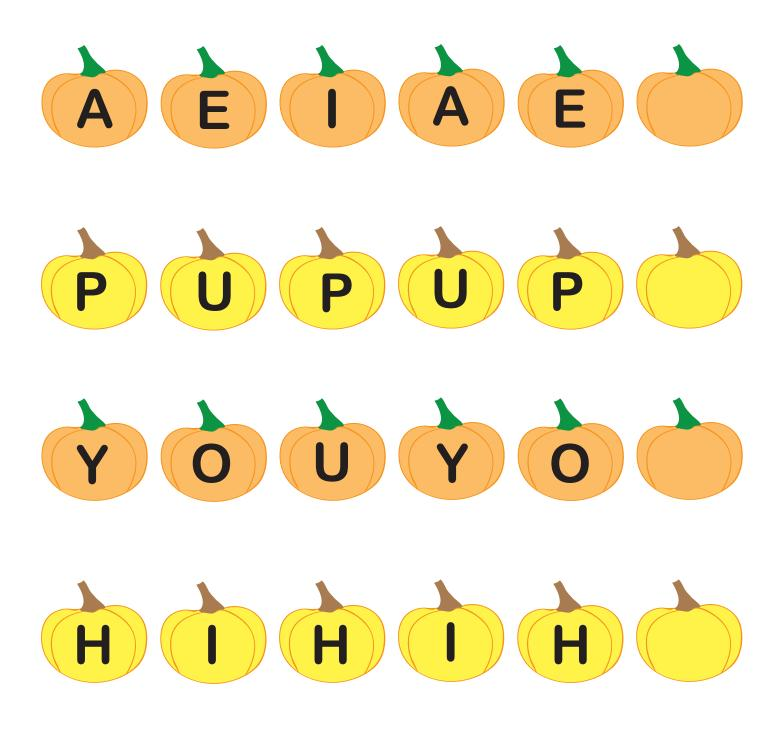
Draw your own pattern in the space below!

L'deducation.com

Date:\_

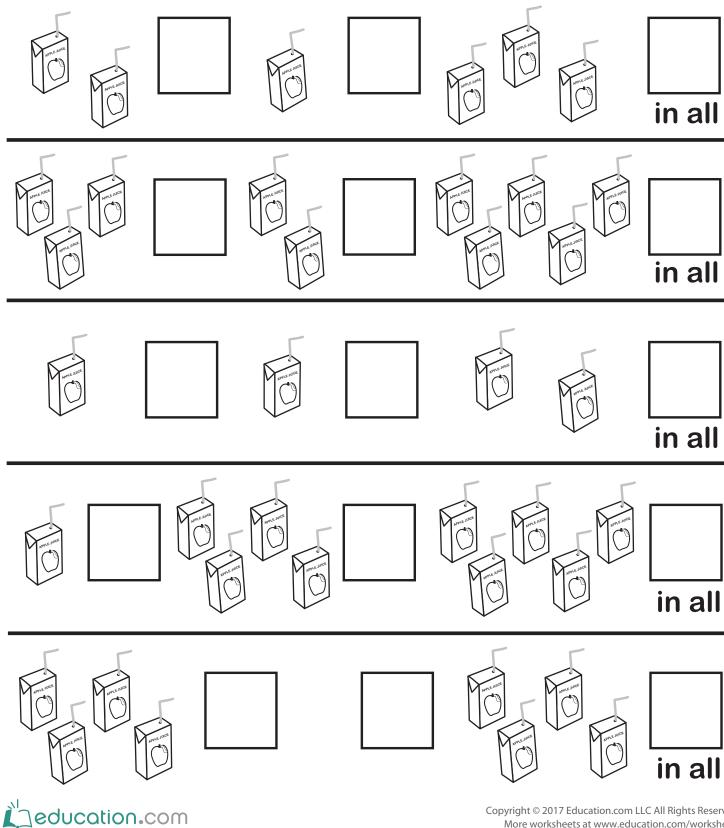
# **Pattern Pumpkins**

Observe the letters on the pumpkins. Do you see a pattern? What letter comes next?



# **Juice Box Addition**

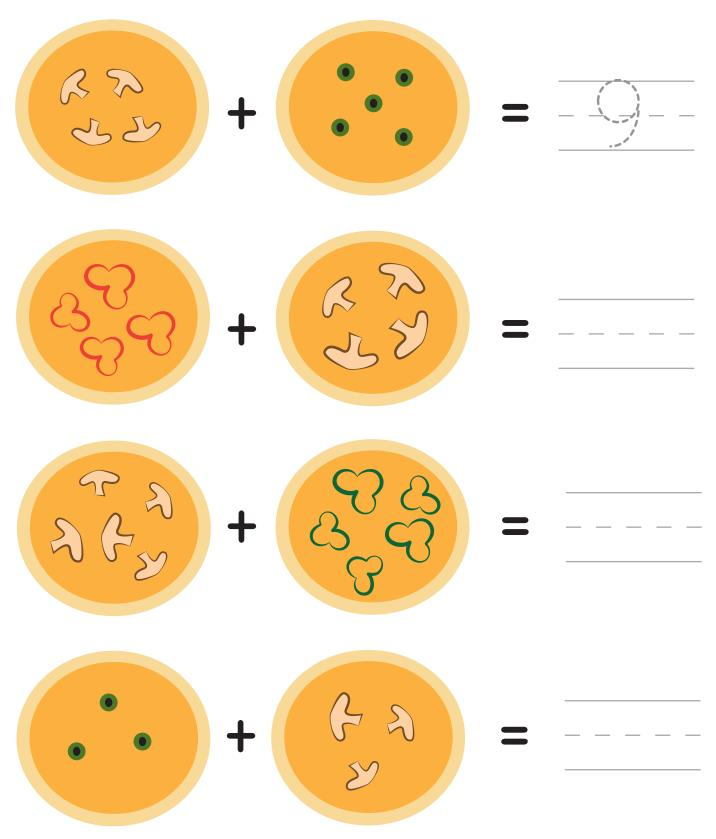
How many are there? Count the juice boxes and write that number in the box.



Da	ŧ	$\sim$	•	
νu	ι	C	٠	-

#### **Addition With Pictures: Pizza Toppings**

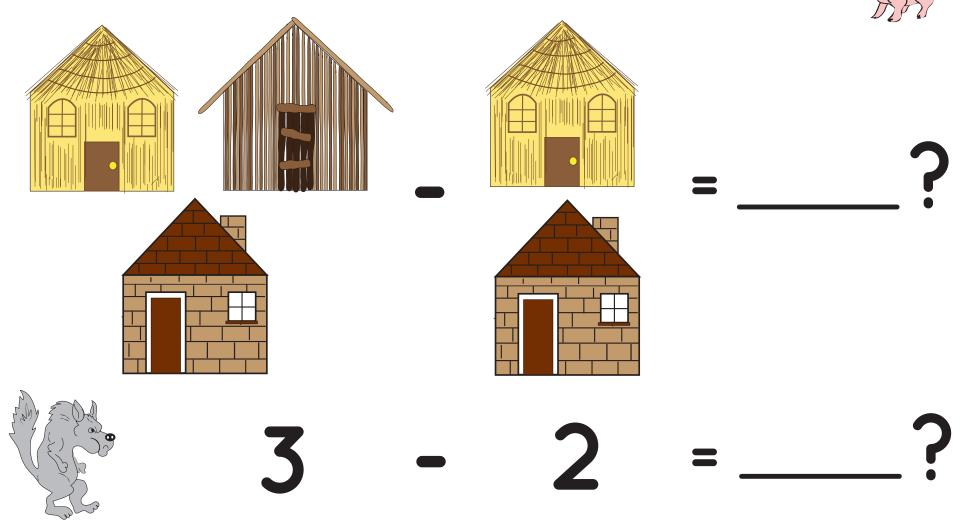
Count all of the pizza toppings and add them together. Write down how many there are.



Leducation.com



A family of pigs built 3 houses to keep them safe from the wolf. Then, the wolf came along and blew down 2 of the houses. How many houses do the pigs have left?



Leducation.com

Name:

# **Slippery Subtraction**

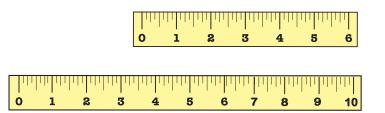
First, count all the fish. Then, cross off the number of fish being subtracted. When you count the remaining fish, you will have the answer to the subtraction problem!

6 - 2 = Mo DINO DINO 5 = 3 = ۲ ۲ ۲ ۲ 10 -




## Which is...

Circle the object that meets the description.




#### longer



taller







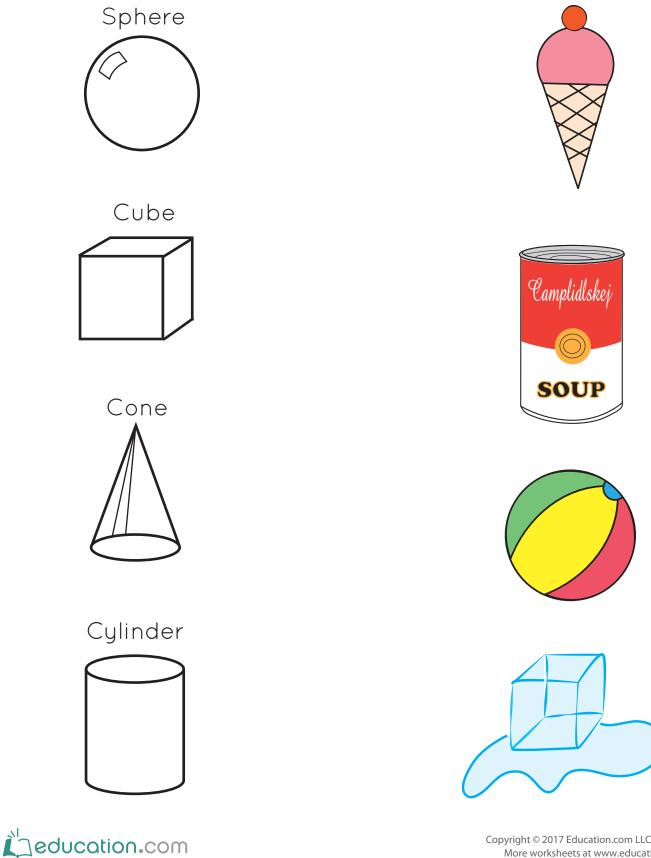


# **Color By Shape: Zoo Animals** Color Key 6 0 6 Ò

Leducation.com


## **3D Shapes to Life**

Draw a line between each 3D shape and its matching object.



# **Picnic Reading**

As you color in the following page, identify what you are coloring with the help of the labels.

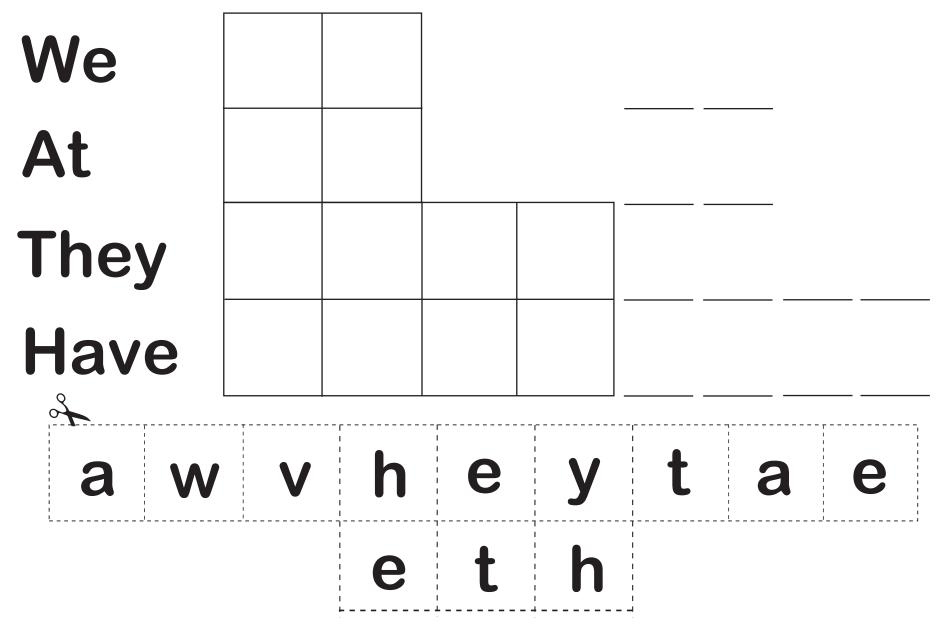


Leducation.com



Date: \_\_\_\_

Can you spell your sight words? First, cut out all of the letters below. Then, paste them in the proper order to spell each of the sight words below. Once you have spelled the sight words out with the pasted letters, try writing them yourself!



Leducation.com

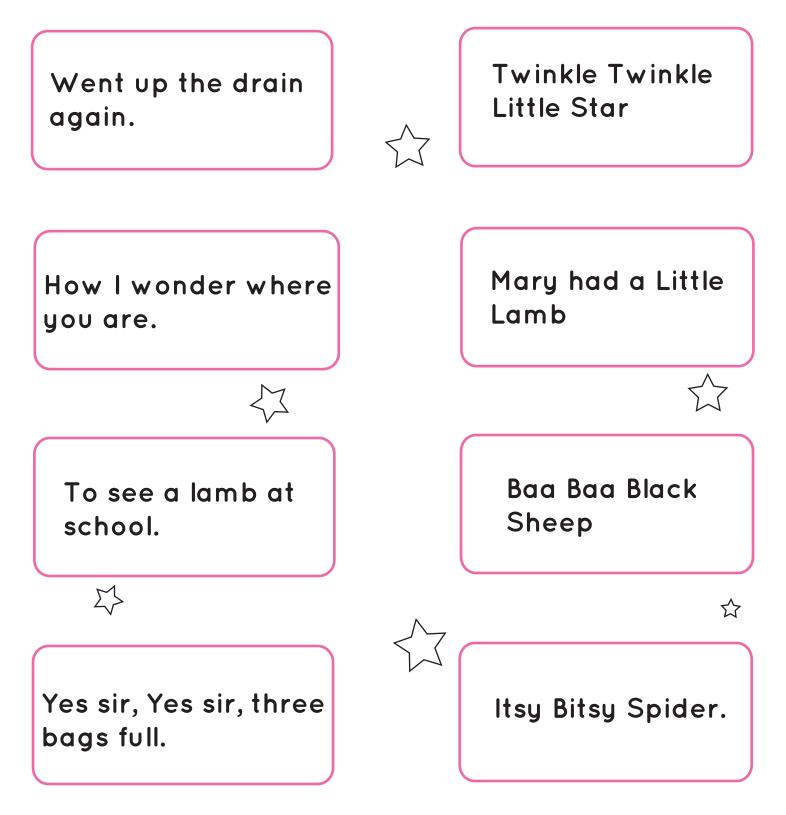
Name:



a	е	r	S	a	i	d	0	W	р
m	g	S	a	r	d	n	q	h	g
i	е	X	b		U	е	0	е	е
n	d	е		d	r	d	a	r	d
е	С	S	Ζ	a	С	h	a	е	S
е	h	е		е	d	a	n	е	a
U	e	U	0	U	q	V	Ζ	U	a
Ζ	r	X	0	k	е	е	a	k	S
S	е	S	k	X	S	m	a	k	e
a	е	Ζ	V	U	a	X	Ζ	0	U
	k	olue	lo	ook	m	ine	m	ake	
	hav	е	wh	ere		here		said	




Draw a line to match each nursery rhyme with its last line.



## **Name that Pumpkin**

Use the clues to determine who created each jack-o-lantern.



Ben's pumpkin has two teeth that point in opposite directions. Katie's pumpkin has a big toothless smile. David's pumpkin has a frown. Jamie's pumpkin has two teeth next to each other.

#### **Complete the Poem: Sun**

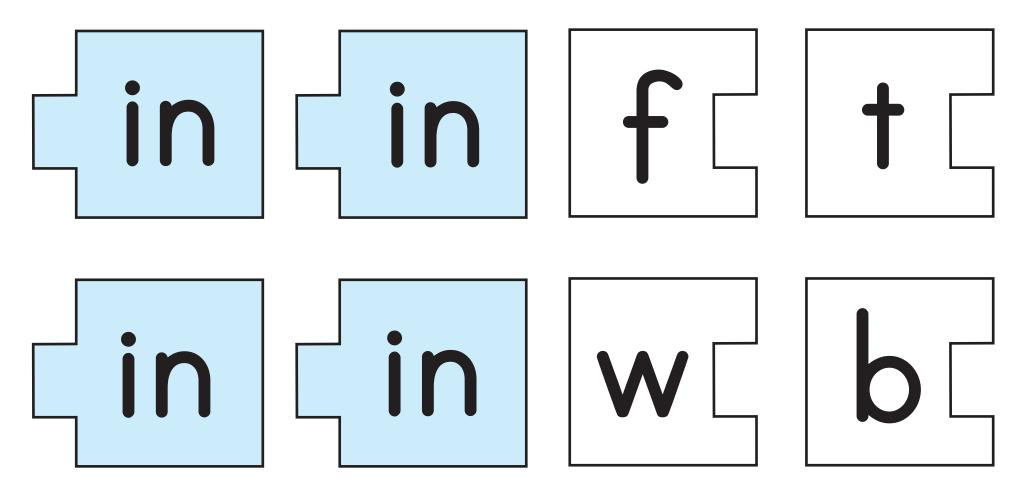
Can you finish the poem? Fill in the rhyming words from the word bank to complete the poem.



Date: 🗕

# "In" Word Family Blends

Start by cutting out all of the pieces. Say the sound each letter makes aloud. Then, join the puzzle pieces together and blend the sounds of the letters to make a word. Say that word aloud.

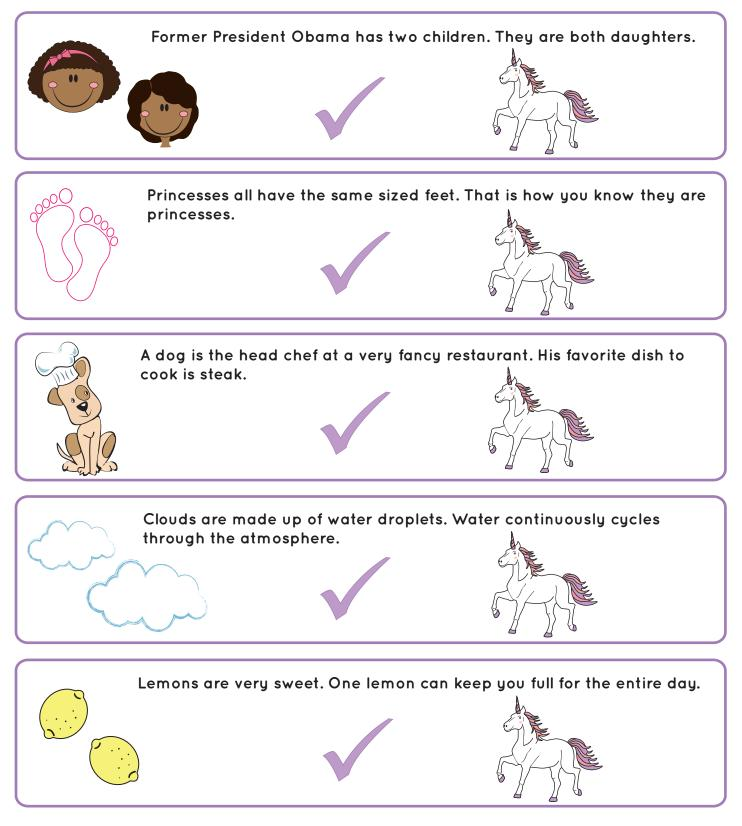


**Parents:** Puzzle pieces work best if printed on thick paper or card stock paper. Once your child learns to make the words on this worksheet, you can save the pieces and use them to create new words by interchanging them with other word family puzzle pieces.

#### Laducation.com

## **Fact or Fiction**

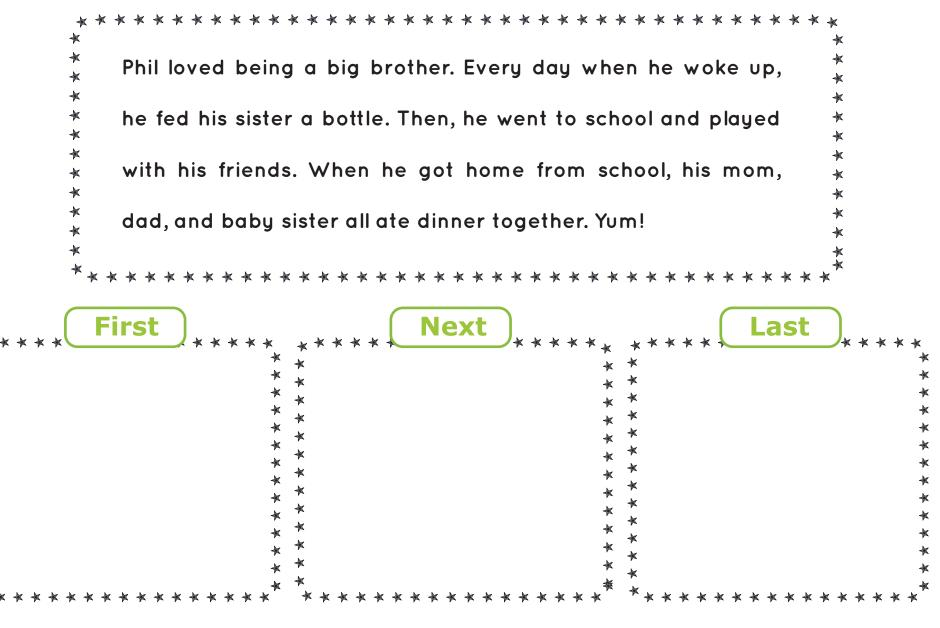
Ask an adult to read these short stories aloud. If it is factual, circle the check mark. If it is fiction (or make believe), circle the unicorn.



Date:.

## **Become an Illustrator**

Have an adult help you read the story. Then, draw three pictures from the story in the order that they happened.



Leducation.com

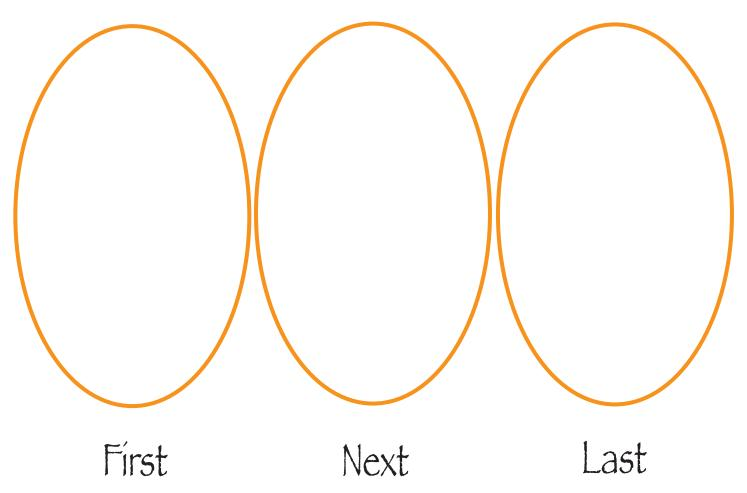
\* \* \*


\*

\* \* \* \* \* \* \* \*

# One, Two, Three

Show the steps to becoming a butterfly! Cut out the pictures at the bottom of this page and paste them in the order to show how a butterfly comes to be.







# Where is...

Where is Thumbkin? Where is Thumbkin? Here I am. Here I am. How are you today, sir? Very well I thank you. Run away. Run away.

How is Thumbkin today? \_\_\_\_\_

What does Thumbkin do at the end? \_\_\_\_\_

Draw a picture of what you think Thumbkin looks like.




Leducation.com

Date:\_\_\_\_\_

#### Not in this Story!

Look at each of the pictures. Which pictures aren't part of the story? Cross out any that are not in the story.



L\_education.com


Copyright © 2017 Education.com LLC All Rights Reserved More worksheets at www.education.com/worksheets

Name: \_\_\_\_\_

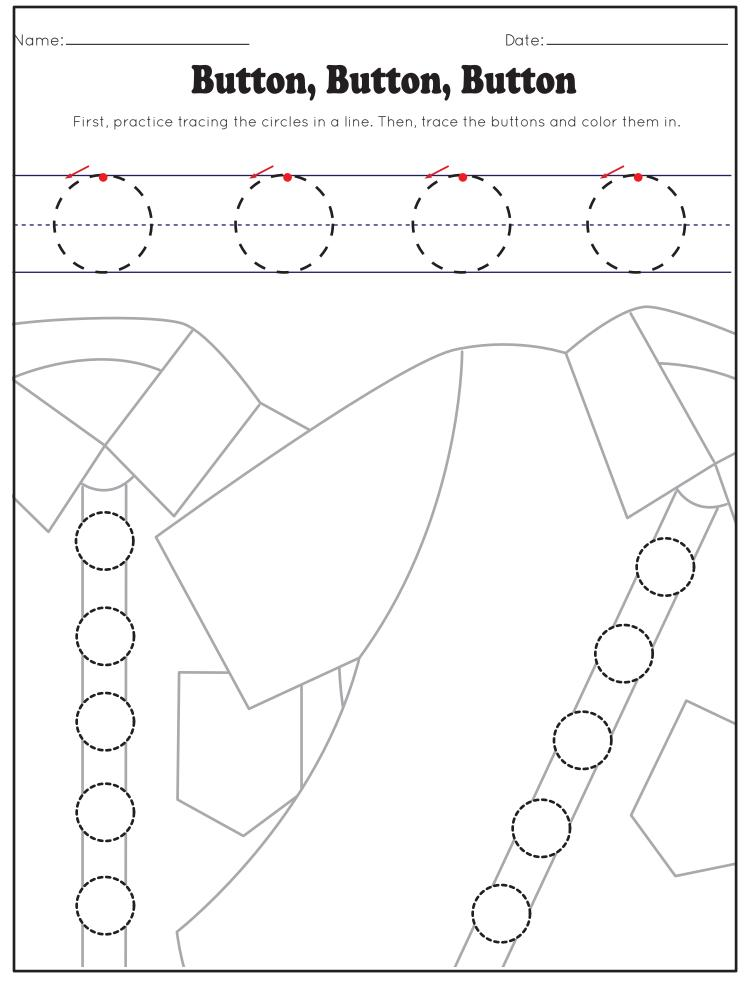
Date:\_\_\_\_\_

#### **Flying High**

Trace the dotted diagonal lines to complete the picture. Then, color it in!



Leducation.com



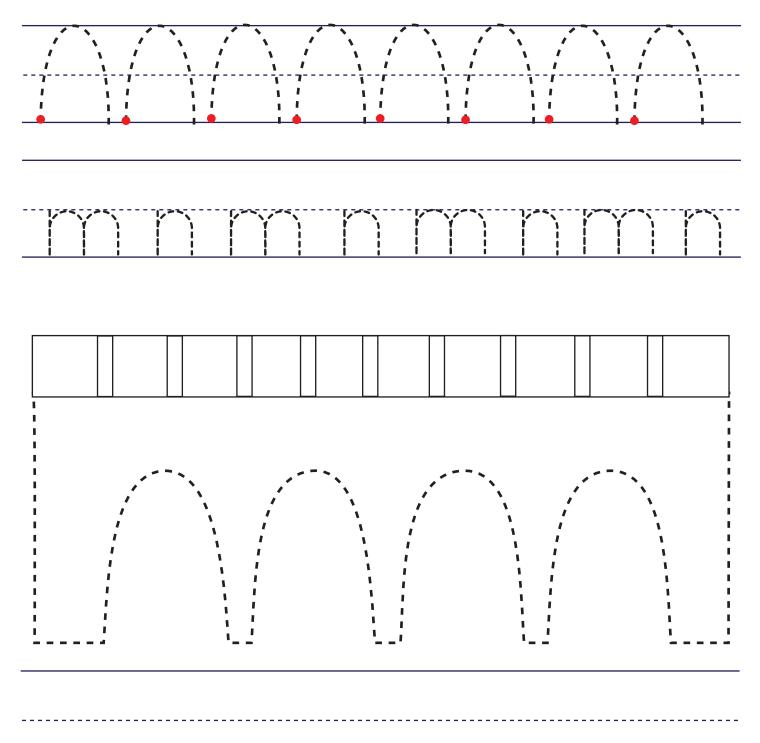
Leducation.com

Copyright © 2017 Education.com LLC All Rights Reserved More worksheets at www.education.com/worksheets

Ν	me: Date:	
	Hidden Alphabet	
	ind the letters hiding in this picture. Color each letter a bright color to make it come to life. ook carefully to find every letter of the alphabet!	
	PME RUT	
		)
(		

#### **Building Bridges**

Practice forming the arches used in the letter "m" and "n." First, trace the letters between the lines. Then, trace the arches of the bridges to complete the picture. Finally, write a few "m" and "n" letters.

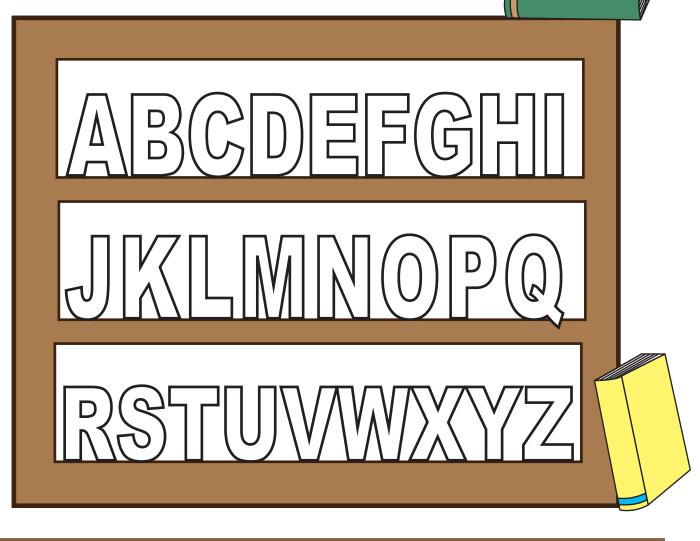


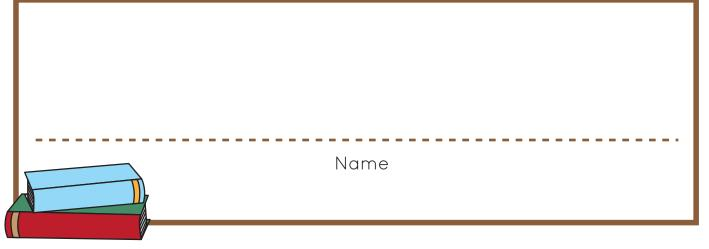
Laducation.com

Date:\_\_\_\_\_

#### Name Finding Fun

Can you find all the letters in your name? Go through the alphabet coloring in the letters of your name. (For letters that appear more than once, you can decorate in multiple colors!) Once you have located all the letters in your name, practice writing it.








# Write the Sight Word: Meet

Practice tracing the sight word meet. Then, try to write it yourself!






Date:\_\_\_\_

#### Name:\_\_

#### Write and Draw Sight Words: Book

First, read the sight word. Then, trace the sight word. Finally, write the sight word yourself! Bonus: at the bottom of the page draw a picture from your favorite book.





Date:\_

#### **Boys and Girls Are...**

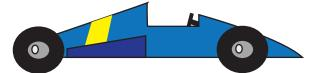
Fill in the blanks to complete your own simple story!




Copyright © 2017 Education.com LLC All Rights Reserved More worksheets at www.education.com/worksheets

Date:		

# Writing About Cars



First, trace the word car. Then, write a short story using the word car. Don't forget to draw a picture in the box to illustrate your story!



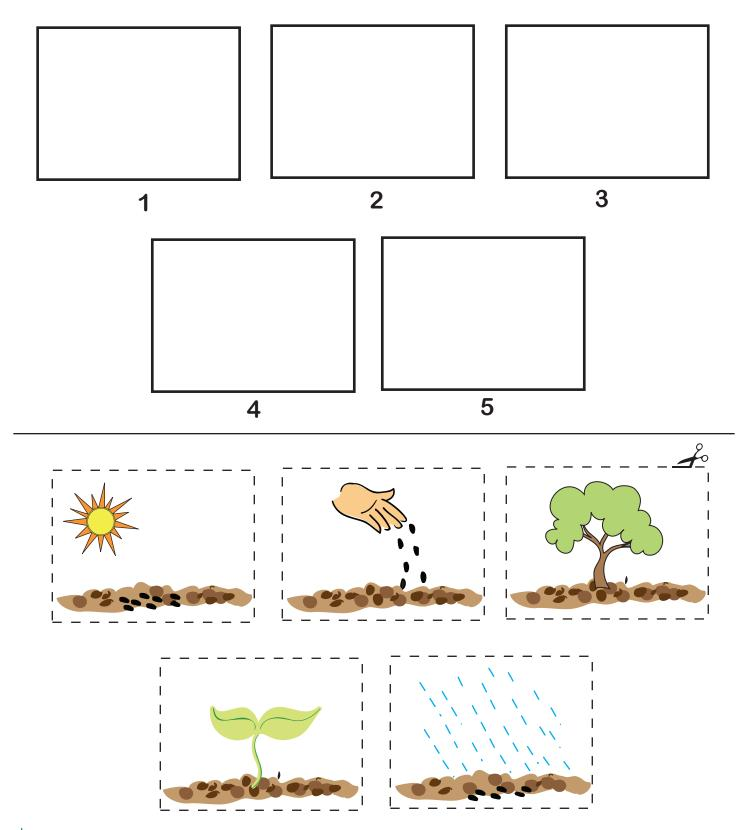


Name:\_

Date:\_\_\_\_\_

# How a Tree Grows


Trees are very important! Cut the pictures out below and glue them in order to show how a plant grows from seed to tree.



Copyright © 2017 Education.com LLC All Rights Reserved More worksheets at www.education.com/worksheets

# **Building a Snowman**

Write the numbers 1, 2, and 3 under the pictures to show what happens first, next, and last.





Ν		r	~	`	$\sim$	•
IN	u	L	1	1	9	۰.

Date:\_\_



Then: Write a short story using the word bear.

Finally: Draw a picture in the box to go with your story.

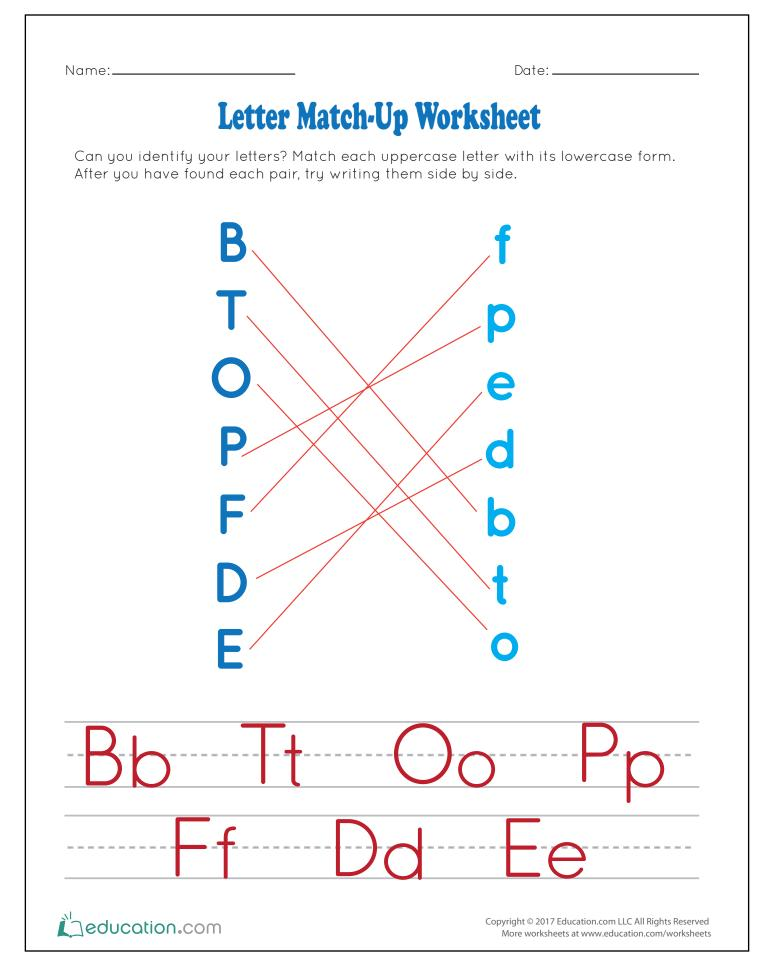




#### **Get Ready for Kindergarten**

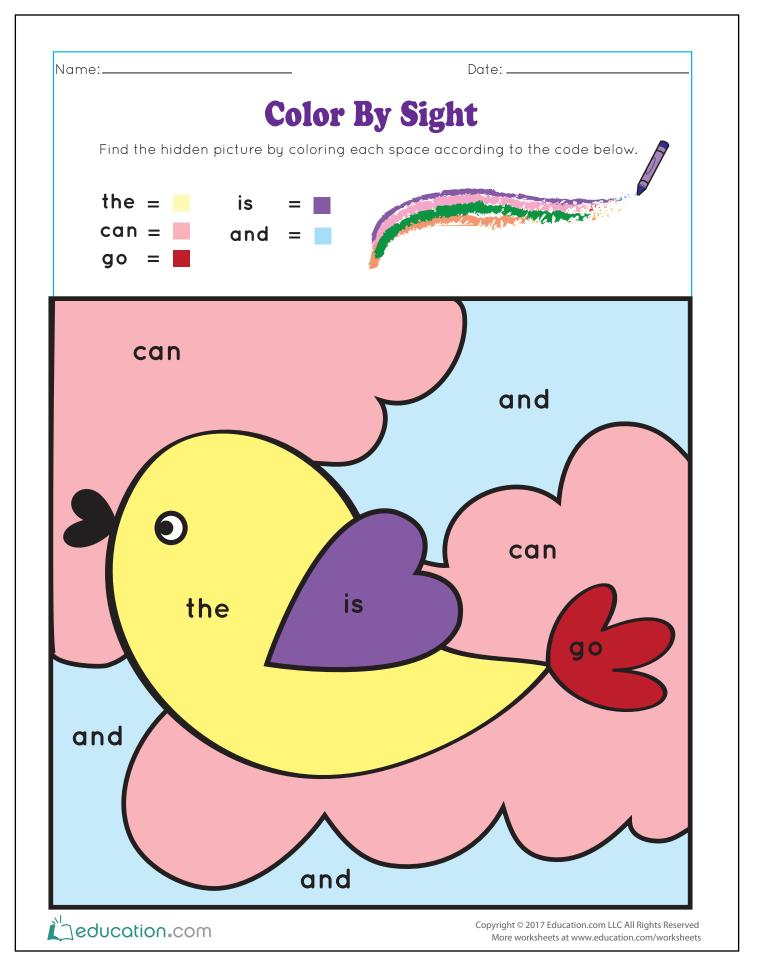
Letter Match-Up Line 'Em Up! Holiday Syllables Color By Sight Picture Us Ball Starts With B Missing Letters Know Your Short Vowels! Long Vowel Hunt Chewing with "Ch" "Top" to "Him" Word Ladder How Many Are... Connect the Dots: School Classroom Counting Fruits and Veggies Shape Line Patterns Pattern Pumpkins Juice Box Addition Addition with Pictures: Pizza Toppings Math Subtraction Stories: Little Pig Houses **Slippery Subtraction** Which is... 3D Shapes to Life

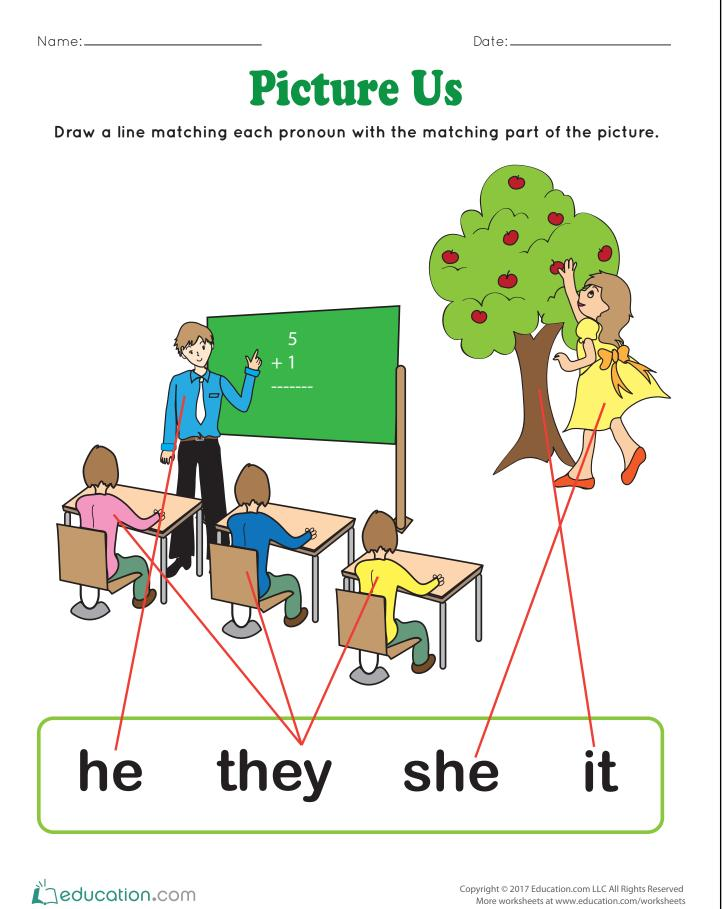
Sight Word Search Nursery Rhyme Match Name That Pumpkin Complete the Poem: Sun "In" Word Family Blends Is it Fact or Fiction? One, Two, Three Where Is... Not In This Story! Hidden Alphabet How A Tree Grows Building A Snowman

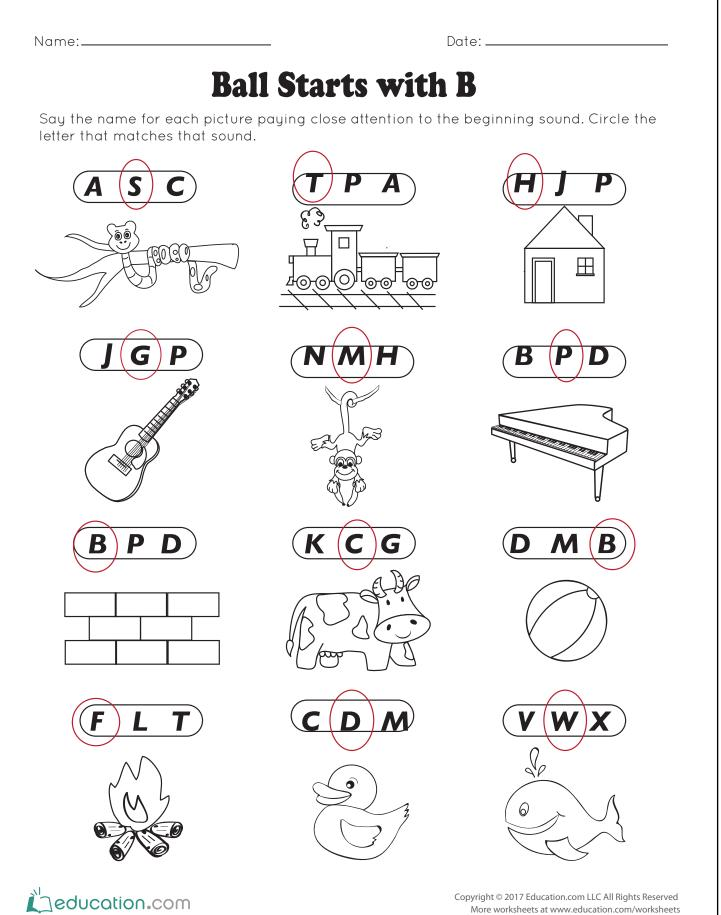


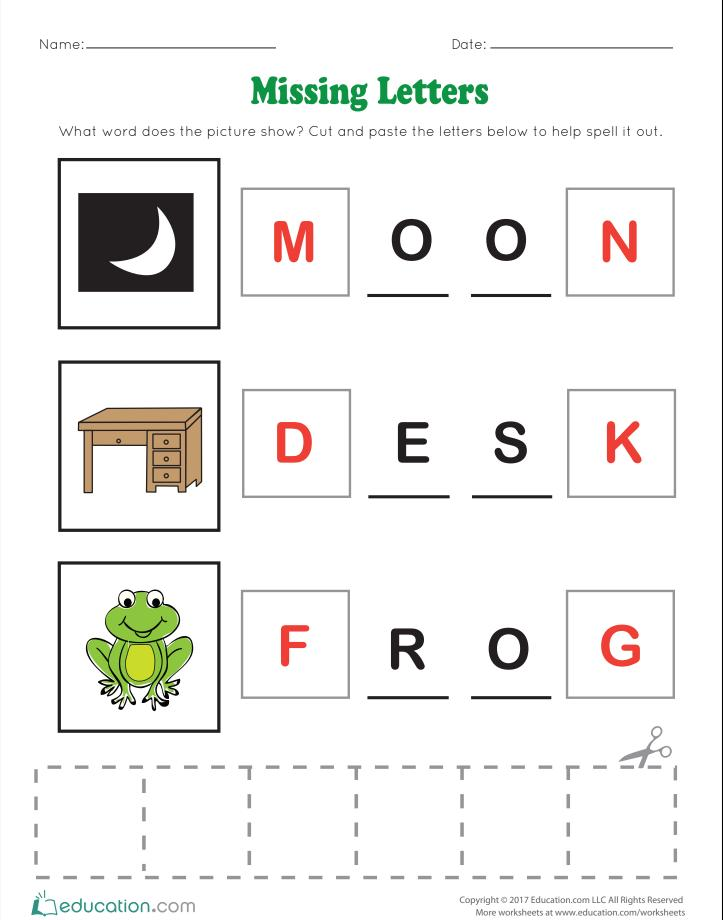
H			
			•
$\sim$ 11			
GH		K <u>L</u>	
(	<u>G</u> <u>H</u>	GHJ	<u>GH</u> JK <u>L</u>

ame:	Date:
	y Syllables
Count the number of syllables in each v matches it.	word. Then, choose the number of dots that
CANTA	
SANTA	• • •
TREE	• •
	• • • •
SLEIGH	



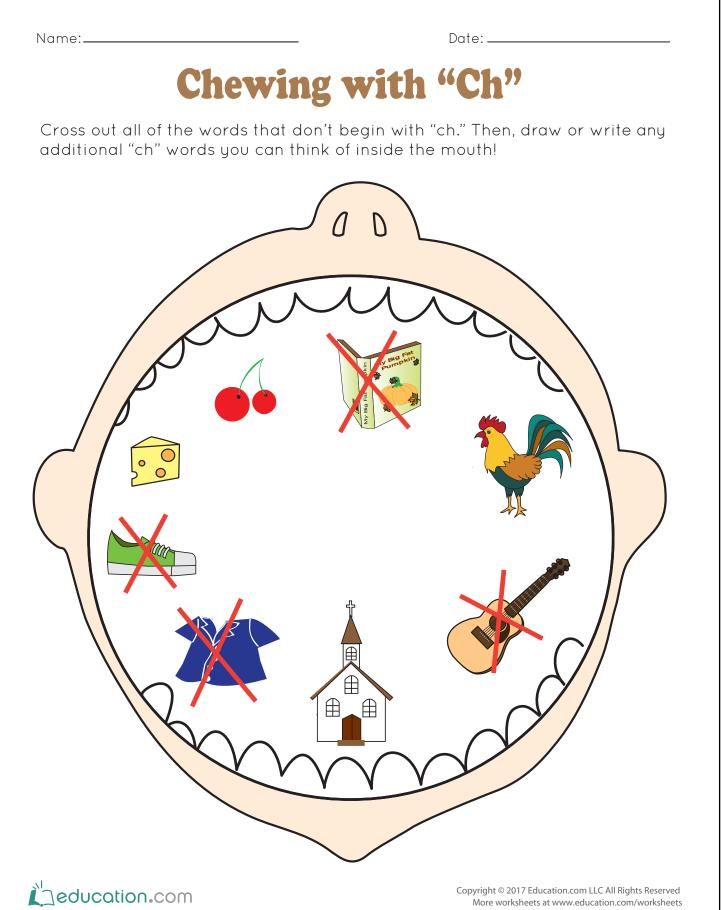







Name:		_	Date:	
<b>Know Your Short Vowels!</b> Say the word represented by each picture. Then, identify the vowel sound and write it				
Say the word represer in the blank.	nted by each	picture. Then, ident Choose from:	ify the vowel	sound and write it
	0	choose from:	0	
a	е	I	0	u
			_	
<u>k-i-d</u>	-	<u>e</u> g	-	fan
<u>hat</u>	-	<u>d o g</u>	-	<u>p i g</u>
<u>s</u> ūn	-	bīg	-	1 <u>0g</u>

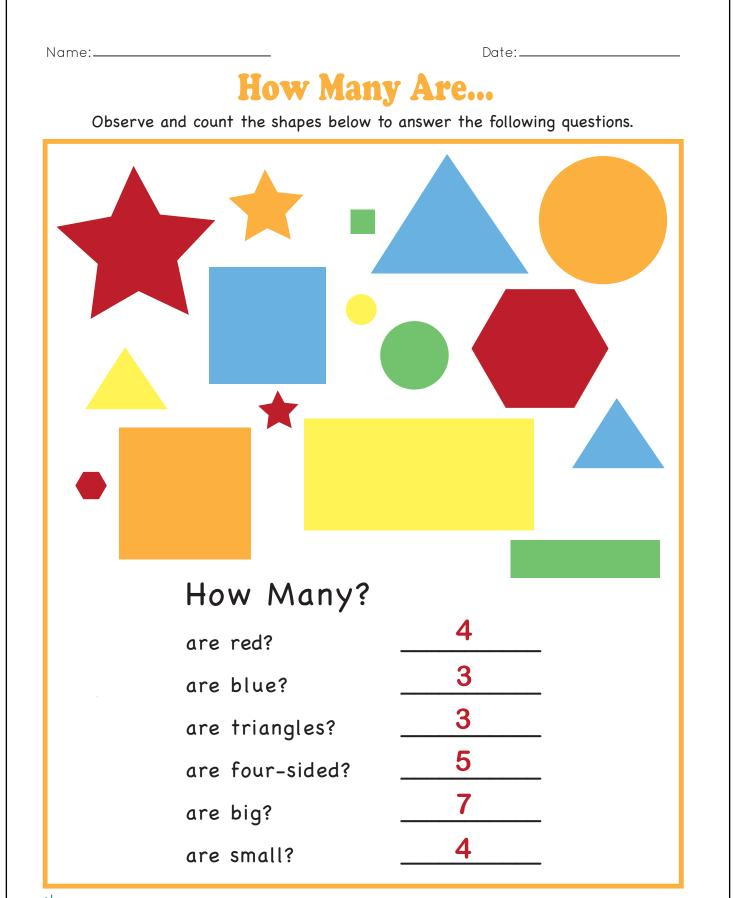




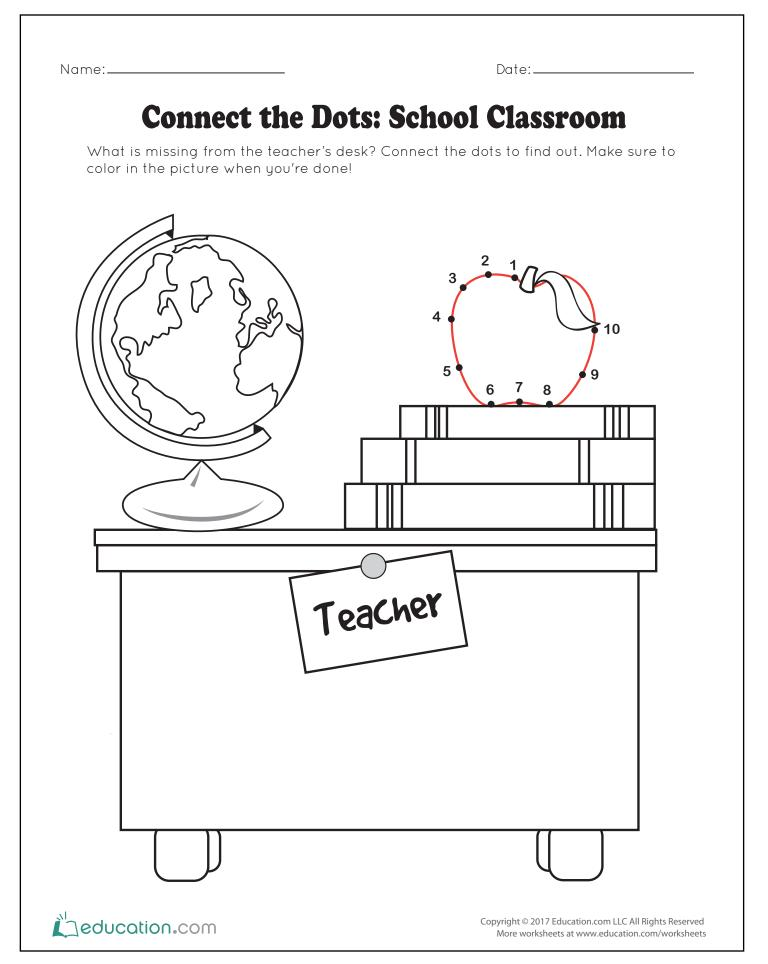
More worksheets at www.education.com/worksheets




Copyright © 2017 Education.com LLC All Rights Reserved More worksheets at www.education.com/worksheets



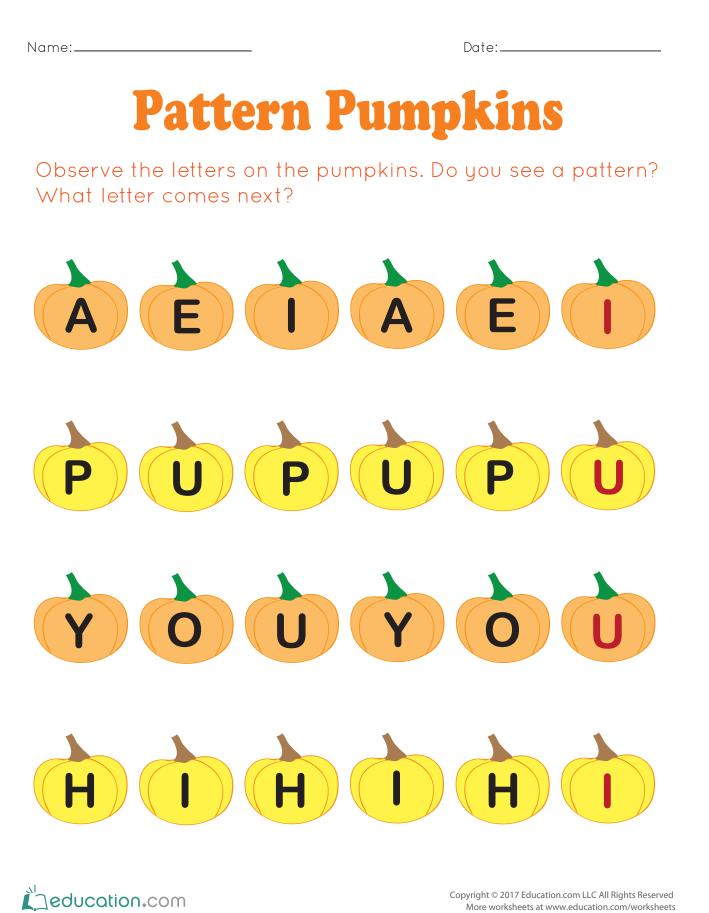
Copyright © 2017 Education.com LLC All Rights Reserved More worksheets at www.education.com/worksheets

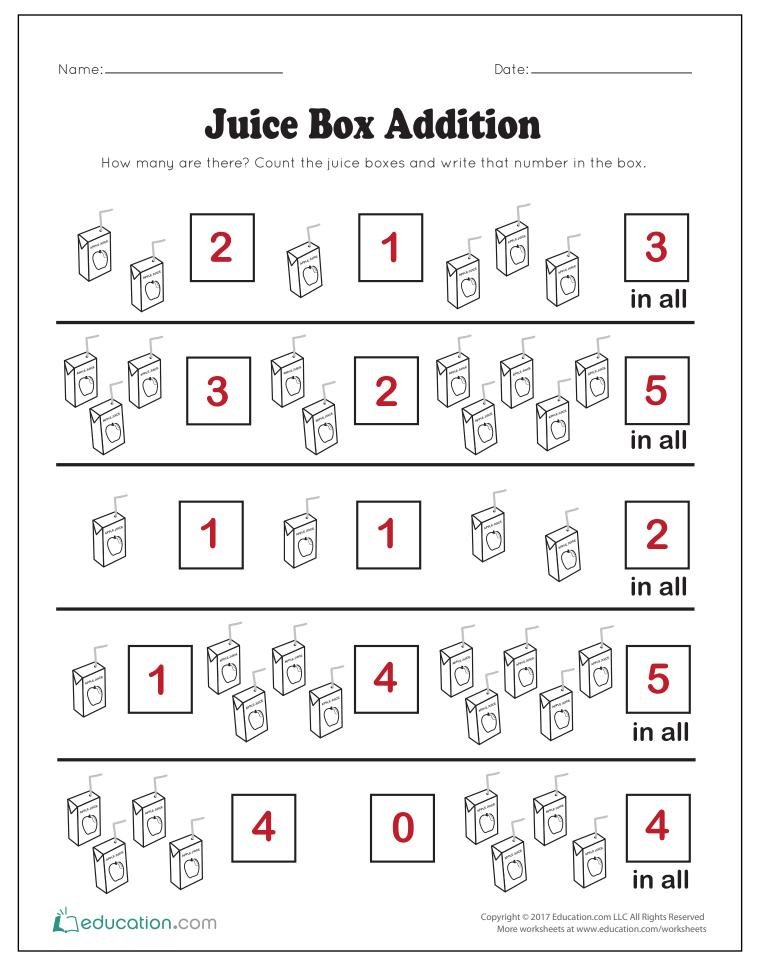


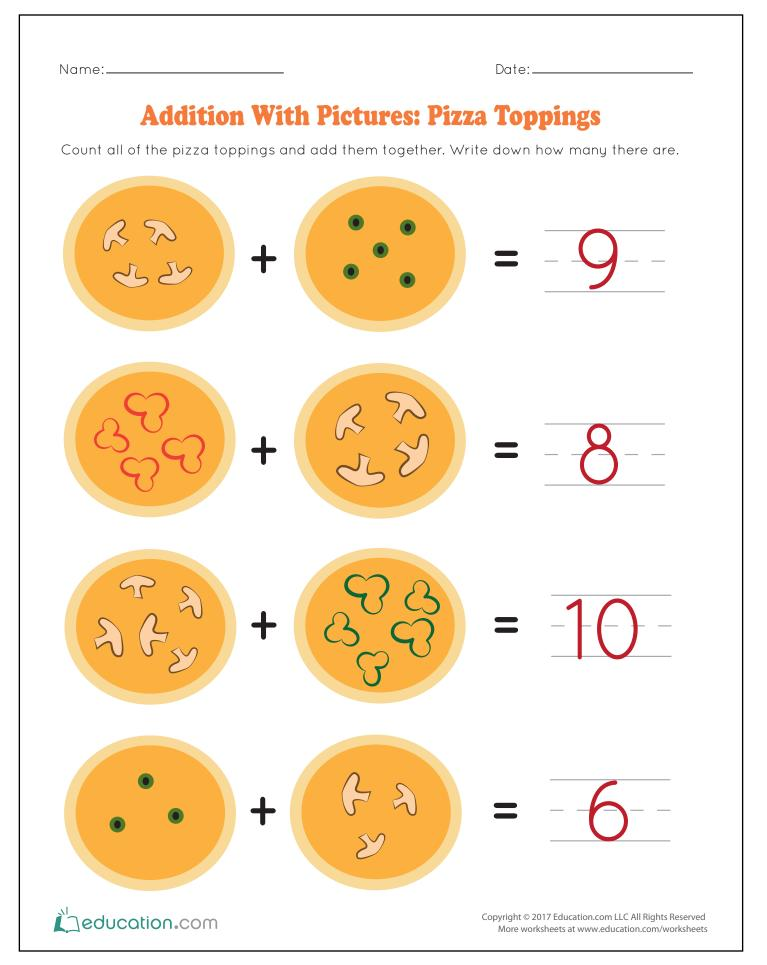


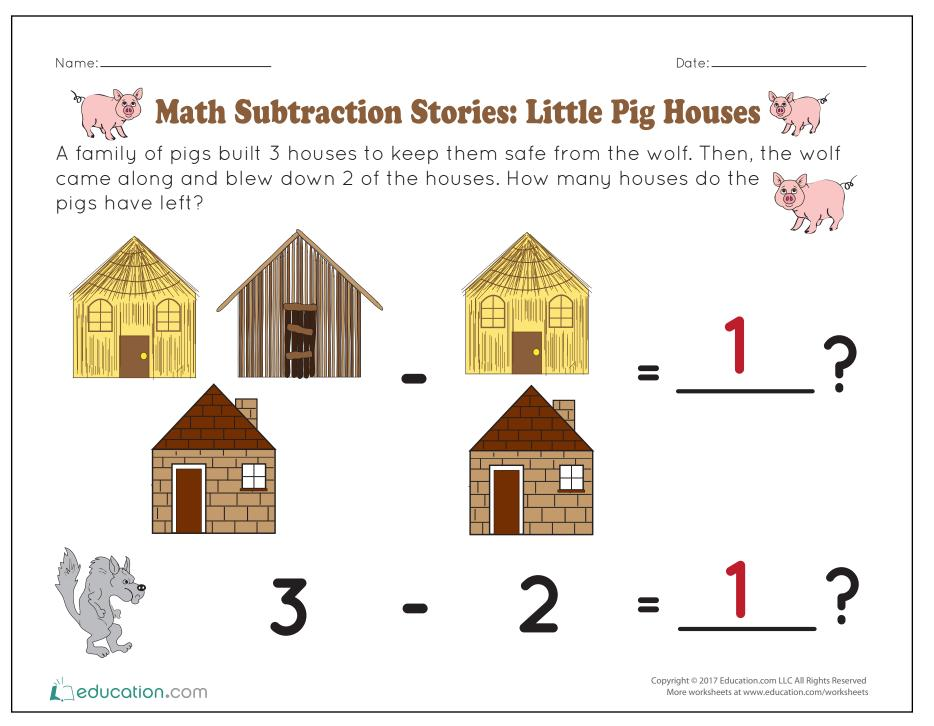
1

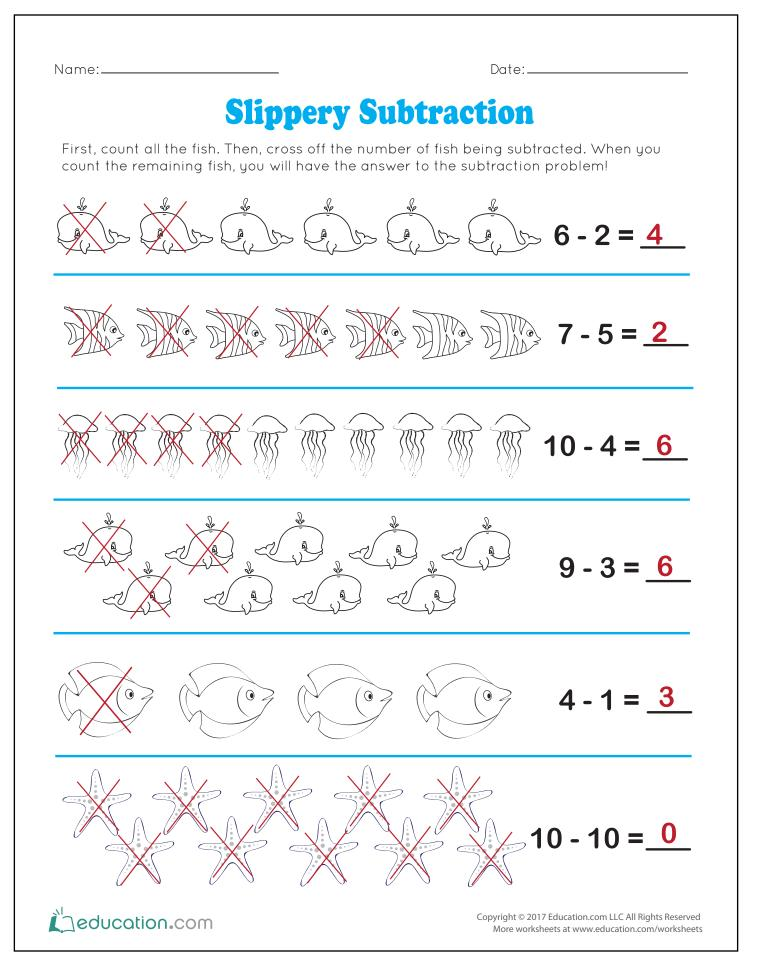
	Date: <b>ne Patterns</b> hape that comes next. After you finish all the
$\circ \circ \circ \circ$	$\bigcirc$ $\bigcirc$ $\bigcirc$
Draw your own patte	rn in the space below!
]education.com	Copyright © 2017 Education.com LLC All Rights Reserved More worksheets at www.education.com/worksheets

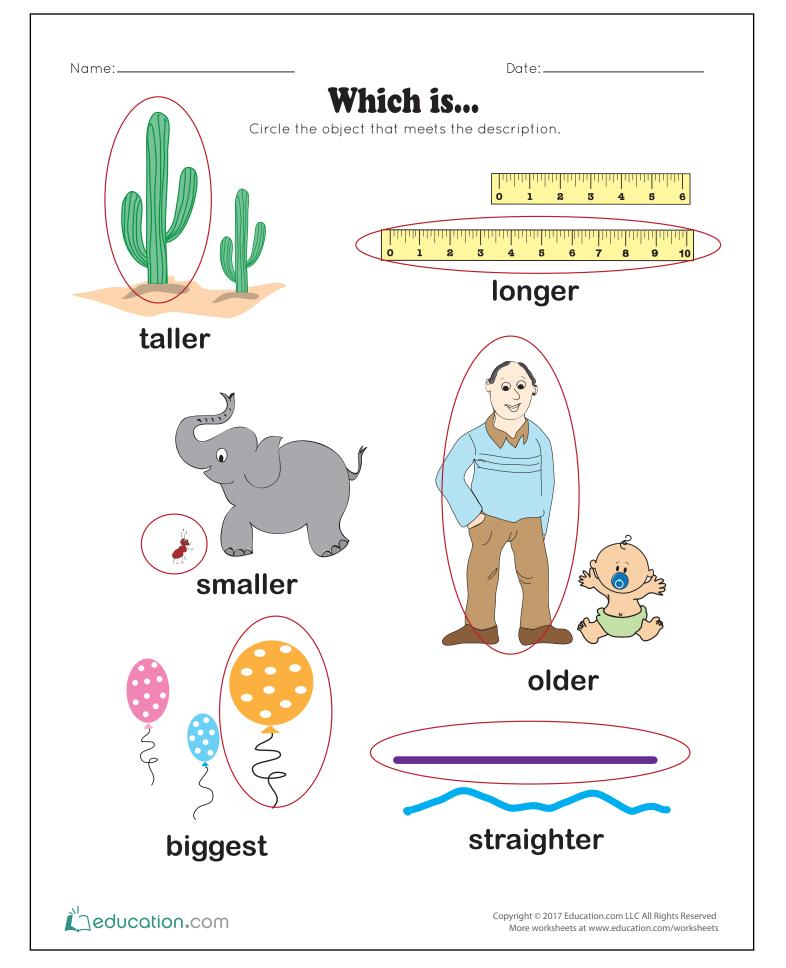


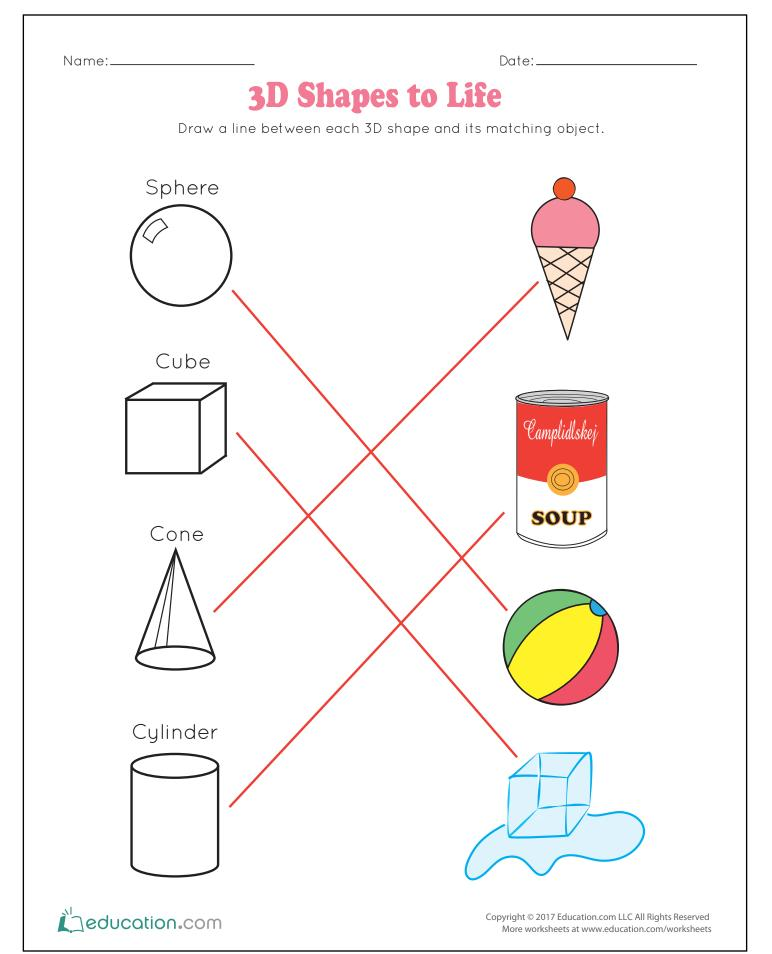




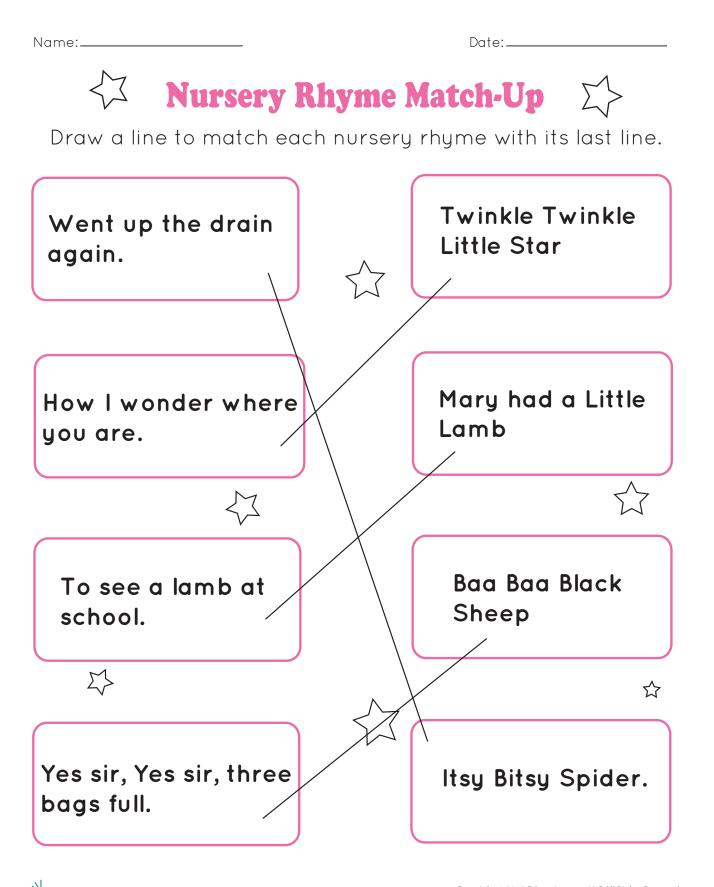







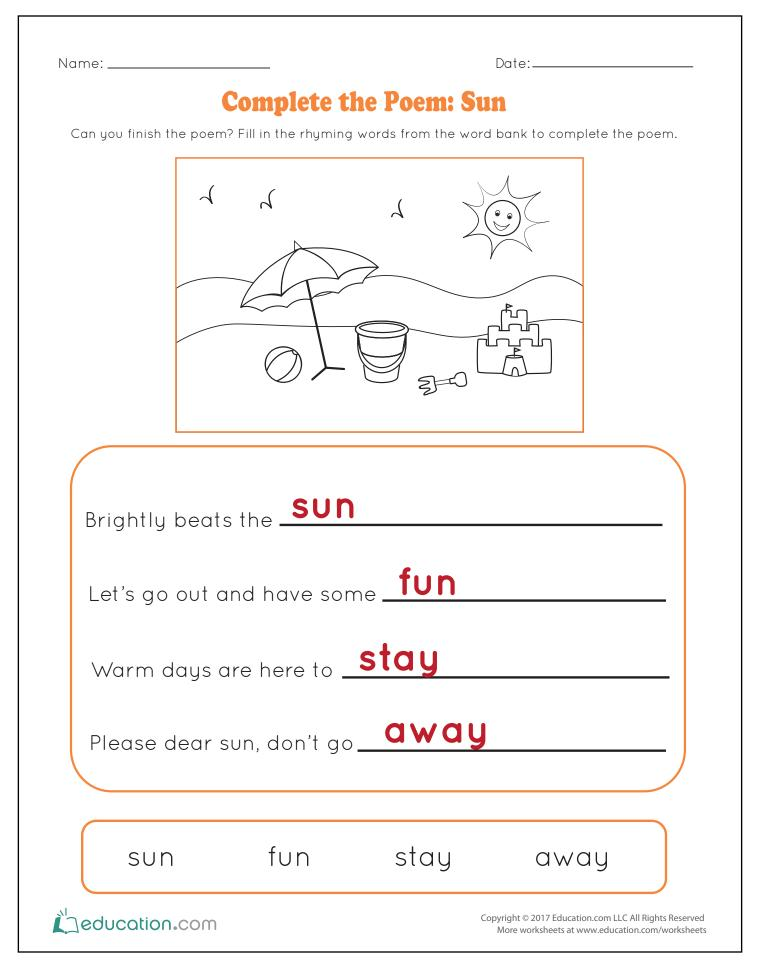


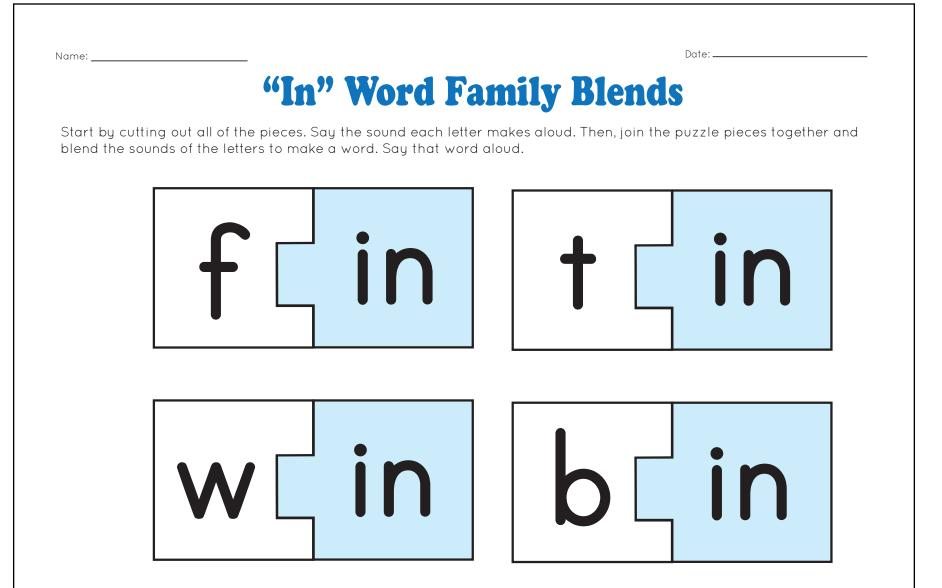




Leducation.com








**Parents:** Puzzle pieces work best if printed on thick paper or card stock paper. Once your child learns to make the words on this worksheet, you can save the pieces and use them to create new words by interchanging them with other word family puzzle pieces.



Copyright © 2017 Education.com LLC All Rights Reserved More worksheets at www.education.com/worksheets

lame:	Date:
	<b>Fact or Fiction</b>
	read these short stories aloud. If it is factual, circle the check mark. If it is e believe), circle the unicorn.
	Former President Obama has two children. They are both daughters.
0000 000 000 000 000 000 000 000	Princesses all have the same sized feet. That is how you know they are princesses.
	A dog is the head chef at a very fancy restaurant. His favorite dish to cook is steak.
	Clouds are made up of water droplets. Water continuously cycles through the atmosphere.
	Lemons are very sweet. One lemon can keep you full for the entire day.
Jeducation	•COM Copyright © 2017 Education.com LLC All Rights Reserved More worksheets at www.education.com/worksheet




Copyright © 2017 Education.com LLC All Rights Reserved More worksheets at www.education.com/worksheets

	Where is Thumbkin? Where is Thumbkin? Here I am. Here I am. How are you today, sir? Very well I thank you. Run away.	
	Run away.	
	mbkin today? <b>very well</b> Thumbkin do at the end? <b>run aw</b>	 ay
What does		

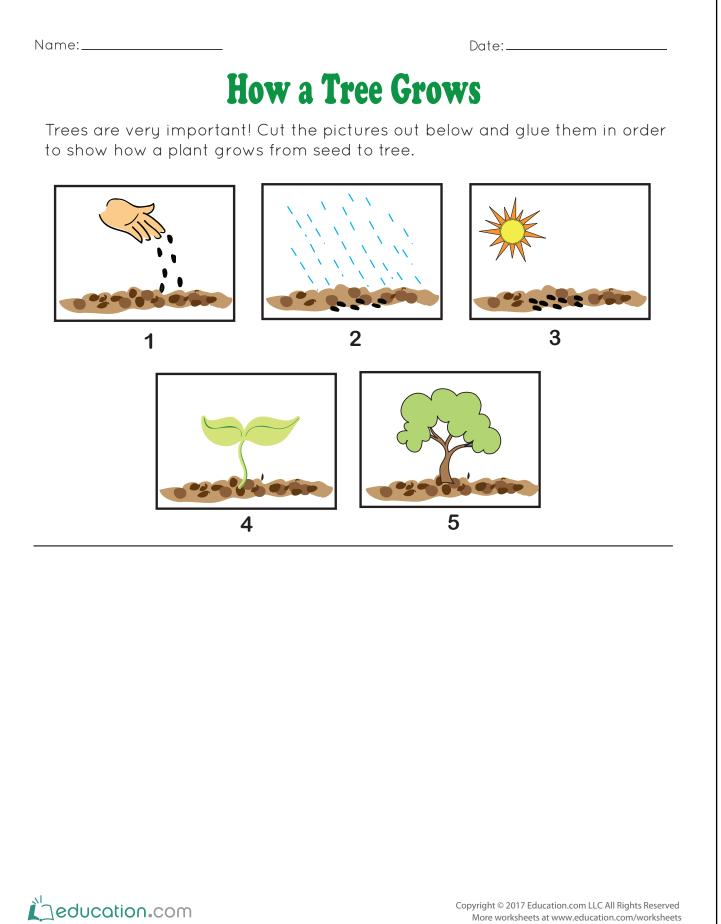
Goldilocks and the Three Bears:	Princess and the Pea:	Little Red Riding Hood

Leducation.com

Copyright © 2017 Education.com LLC All Rights Reserved More worksheets at www.education.com/worksheets 

Laducation.com

Copyright © 2017 Education.com LLC All Rights Reserved More worksheets at www.education.com/worksheets



More worksheets at www.education.com/worksheets

